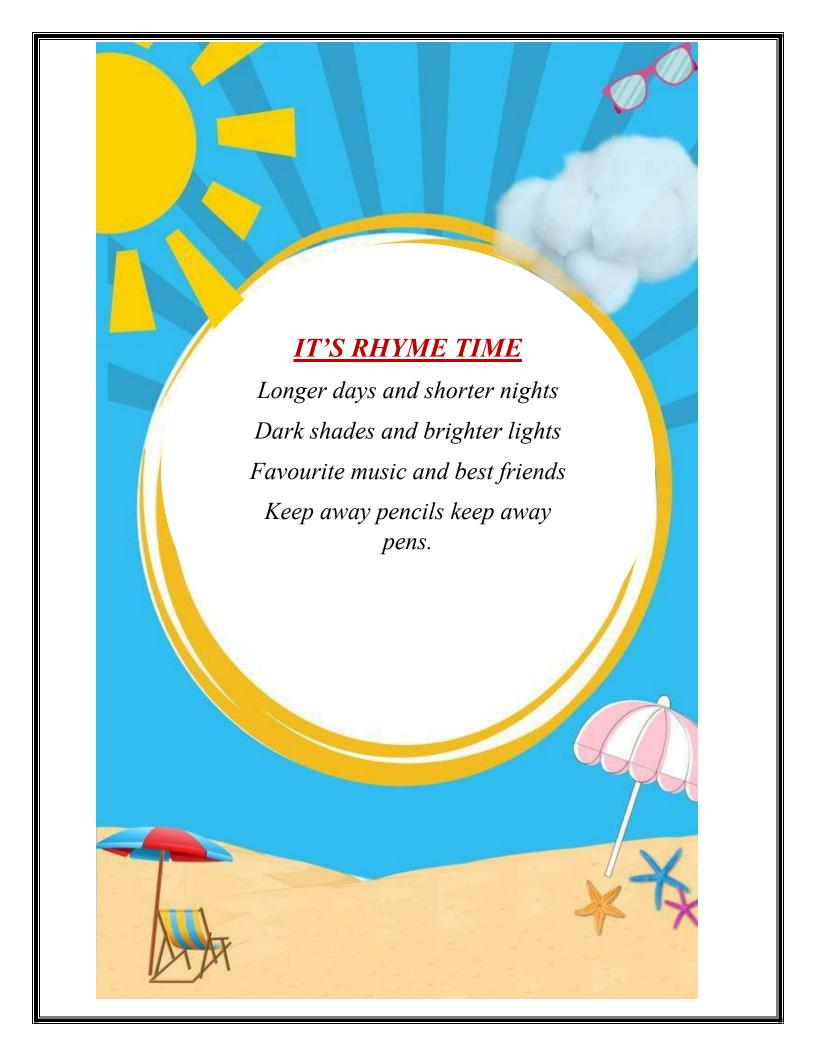


Dear Parents,

Vacation is the time when you connect your child in many ways. As parents are the first and most important teacher for a child, you can encourage your child to participate in many educational activities at home and promote your child's quest to learn. Working together will not only help your child to build, learn and develop skills but also strengthen your bond with your child.

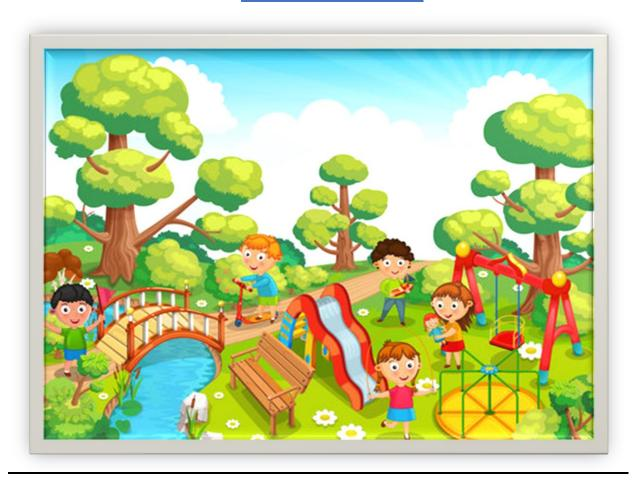




ENGLISH

PICTURE COMPOSITION

"SCENE OF A PARK"



I. Look at the picture carefully and complete the following sentences:

- 1) This is the scene of ______.
- 2) There are _____children.
- 3) There are many _____in the park.
- 4) The children are______.
- 5) There are _____trees.
- 6) One boy is ______flag _____.
- 7) One boy is riding a_____.
- 8) A girl is holding a_____.
- 9) One boy is _____his hand.
- 10) Another girl is ______.

II. CROSSWORD PUZZLE

Eight cartoon characters are hidden in this grid. Highlight them and write five lines about any two of your favourite cartoons.





T	X	N	I	N	J	A	V	Е	M	P
О	W	О	I	N	J	A	I	P	О	О
M	S	В	L	О	Е	Е	R	Y	W	K
X	A	I	T	Е	R	Q	Е	T	G	Е
F	X	T	R	A	R	V	K	L	L	M
S	В	A	O	M	Y	Ι	F	U	I	O
С	Н	О	T	A	В	Н	Е	Е	M	N
V	M	I	С	K	Е	Y	J	В	Q	A
Q	В	Е	N	T	Е	N	C	I	M	R

III. Comics with Empty Speech Bubbles:

Design a comic strip for the story titled "The Cap-seller and the Monkey" using a variety of speech bubbles.

IV. SKILL DRILL

• Cut out the pictures and sort them as singular and plural nouns:


		5	9	<u>_</u>	8	8	5	9	(=	8
		88	600			÷	28	90	m. A		÷
			7	S 57	P	3	1	200	20		3
		•	52			0	•	- Comment	- The	S. S.	0
		8	×	0	7	6	8	%	0	8	В
1	1	5	9	<u> </u>	8	8	5	9	<u>_</u>	=	8
boy	horses	88				÷	26	6		1	÷
		1				3	1				3
horse	orange	•	3			-	•	5	3 6		_
Horbe	orange	8	%	0	7	6	8	%	0	8	6
	_	5	9	<u>_</u>	8	8	5	9	<u>_</u>	=	8
banana	plums	28	7			÷	33	F			÷
		1				3	1				3
houses	boys	•					•				
houses		8	%	•	7	6	8	%	0	7	В
		5	9	A	8	8	5	9	<u>_</u>	=	_8
plum	house	28		7	6	÷	28	9	9	3	3
Promi		∅				3	<i>■</i>	0		100	3
	_	8	%	0	7	6	8	2/3	0	7	6
oranges	banana	5	9	<u> </u>	=	8	5	9	<u> </u>	=	8
		88	1			-	88	3	35	3	3
						3		-	-ZL	1	3
		•	~			-	•	~			
		8	%	O	<i>></i>	8	8	%	<u> </u>	<i>></i>	_ 6
		283			1	•	283				-
		/				3	0	7	-	-	3
		•				-	•	ൗ.	<u></u>	رر	
		8	%	0	7	6	8	%	0	7	6

- V. Write five describing words showing facial expressions. Paste their pictures and write the expression shown. For e.g. sad.
- VI. Write a paragraph about your favourite pet animal. What are the responsibilities of having a pet animal?

MATHS

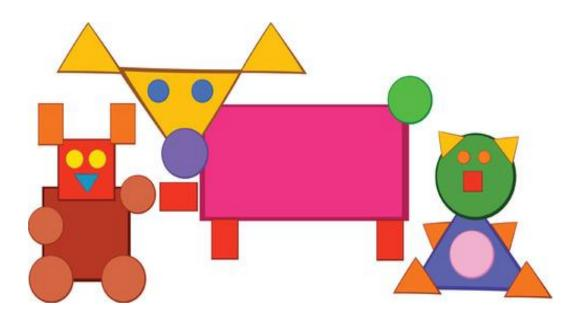
*WHERE TO LOOK FROM?

Identify the views of the following objects (top, front, side, back).



*FUN WITH SHAPES

Count the number of squares, circles, rectangles, and triangles in the figure given below.



*MENTAL MATHS

Read the value of each fruit and solve the puzzle.

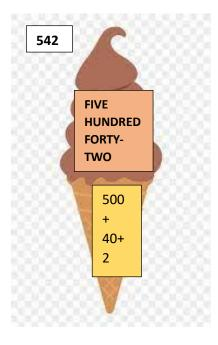
$$=9$$



				6	=
				6	=
6				*	=
6			*		=
	6	*			=
=	=	=	=	=	

*CRAFT ACTIVITY

Make a Softy cone using Origami sheets then, write the number name and expanded the form as shown.



- a. 149
- b. 382
- c. 540
- d. 894

*MIRROR IMAGE (SYMMETRY)

Complete these images by drawing their mirror halves.



*ABACUS ACTIVITY

Make an ABACUS using ice cream sticks and show the number 924 on the sticks using Bindis.

• Make pictures of two animals from dried leaves.



• Paste five dried and pressed flowers on an A4 sheet and write a few lines about them.

• Find the names of ten animals/birds in the puzzle box and place them according to their habitat.

В	Е	A	R	В	G	M	V	Е
J	Е	Н	D	W	M	P	Z	D
Е	L	Е	P	Н	A	N	T	С
J	G	N	D	A	K	I	С	R
L	A	T	U	L	О	Е	R	Е
F	Е	G	С	Е	Е	A	A	G
S	N	Е	K	A	N	S	В	I
Z	V	A	Q	S	Q	R	A	T
K	A	N	G	A	R	О	О	L

- Make four flashcards of 'Sources of Water'. (Roll No. 1 to 12)
- Make four flashcards of 'Healthy Vs Junk food'. (Roll no. 13 to 24)



• Make four flashcards of 'Ways to Save Water (Roll no. 25-34)



- Make a face mask of any animal/bird and write its:
 - 1. movement:
 - 2. food it eats:
 - 3. where it lives:
 - 4. appearance:
 - 5. habitat:



*Make anyone means of water/land /air transport with the help of coloured sheets like:



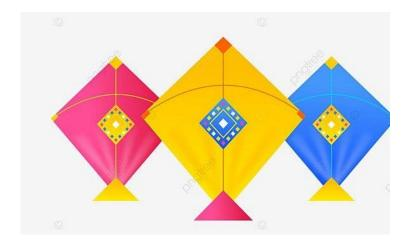


HINDI

* कार्डबोर्ड पर रेलगाड़ी का चित्र बनाकर अपने परिवार के सदस्यों के नाम लिखिए-।



- * रोज़ समाचार पत्र पढिए व 10 नए शब्द छांटकर ए-4 शीट पर रंग से लिखिए।
- *रंग बिरंगे कागज़ से पतंग बनाकर 10 समानार्थी शब्दों के स्टिगर चिपकाइए।



* जंगली जानवरों के चित्र चिपकाकर फिगर पपऐट बनाइए।



*पांच पेज सुलेख रंगोली सुलेख में कीजिए।

ਪੰਜਾਬੀ

- 1. ੳ-ਲ਼ ਤੱਕ ਦਸ ਵਾਰ ਲਿਖਣਾ।
- 2. ਮੁਹਾਰਨੀ ਦੋ ਵਾਰ ਲਿਖਣੀ ਅਤੇ ਪੜ੍ਹਨੀ।
- 3. ਹਰੇਕ ਮਾਤਰਾ ਦੇ ਕੋਈ 10 ਸ਼ਬਦ ਲਿਖੋ।